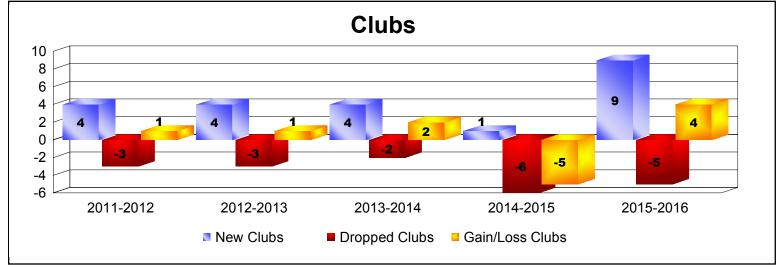
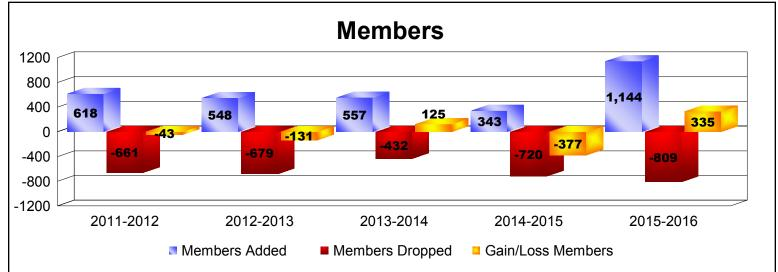
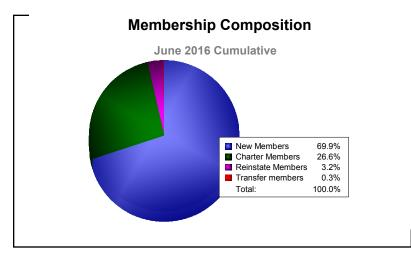
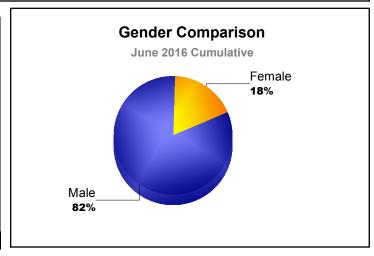
District 356 B As of June 2016 Cumulative

Year	New Clubs	Dropped Clubs	Gain/ Loss Clubs	New Members	Charter Members	Reinstate Members	Transfer Members	Total Member Added	Total Members Dropped	Gain/ Loss Members
2011-2012	4	-3	1	447	140	27	4	618	-661	-43
2012-2013	4	-3	1	406	96	42	4	548	-679	-131
2013-2014	4	-2	2	431	114	7	5	557	-432	125
2014-2015	1	-6	-5	292	39	11	1	343	-720	-377
2015-2016	9	-5	4	800	304	37	3	1144	-809	335
Average	4	-4	1	475	139	25	3	642	-660	-18









MBR0065 Page 1 of 1 9/15/2016 10:44:41AM